



E - LEARNING : THE CHANGING LANDSCAPE OF DENTAL EDUCATION



Dean
Dr Usha Radke



Vice dean Dr R. Shenoi



Co-ordinator
Dr Mukta Motwani

FACUTLY DEVELOPMENT INITIATIVE BY HSET UNIT OF VSPM DENTAL COLLEGE, NAGPUR.

https://meet.google.com/ckq-cbic-ypg

Part 2 - TOOLS FOR ONLINE TEACHING

Dr Tapasya Karemore

BDS MDS PhD (sch)
Asso. Prof. and PG Guide
Fellow FAIMER
Dept of Oral Medicine and Radiology
V S P M dental college, Nagpur.
Consultant radiologist TRUESCAN diagnostics, nagpur



Learning Objectives

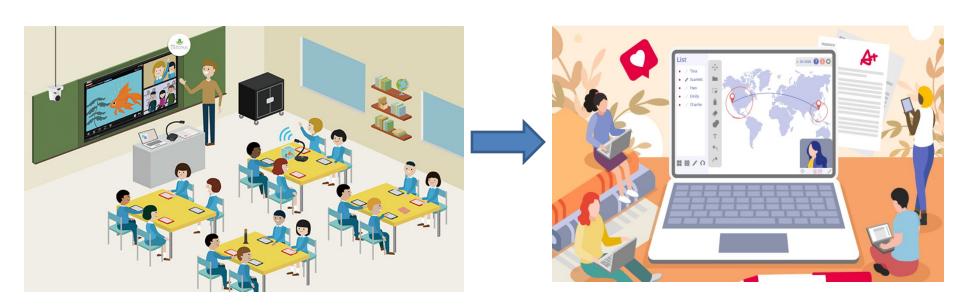
At the end of this session participants would be able to know.....

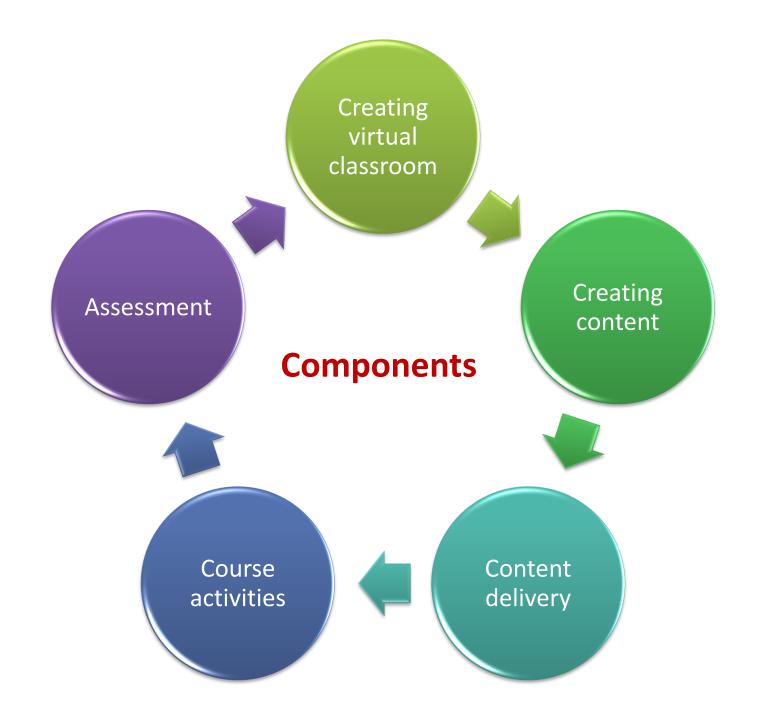
- What is LMS?
- Various online TL platforms
- Content development
- Content delivery medias
 - To use google classroom creating classroom, giving assingments and getting feedback

WE WERE USING THEM BEFORE?

YES NO

Moving from traditional to virtual classroom





Possible under one umbrella???



LMS- Learning Management System

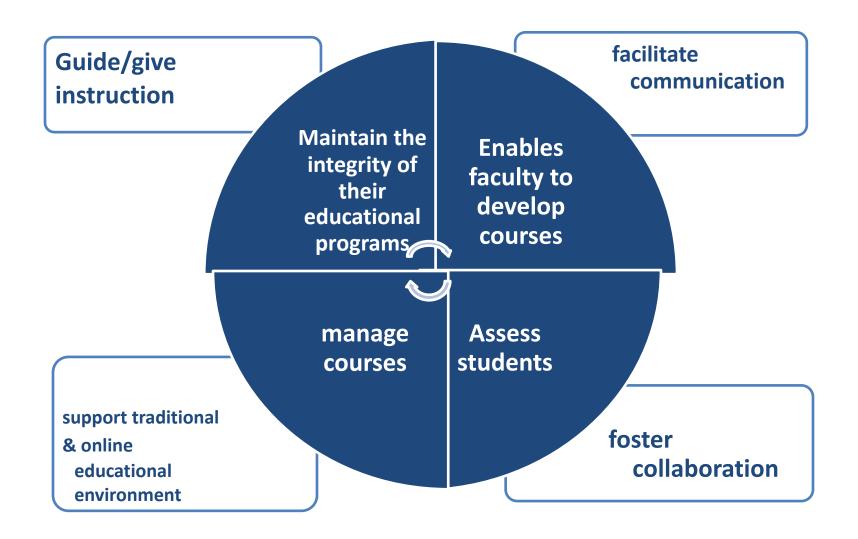
- Learning to deliver education courses or training programs.
- Management because it helps you organize these courses (create them, change them, assign them to students, grade them, etc).
- System a fancy word for "software".
- LMS is a computer program.

LMS engine: two parts

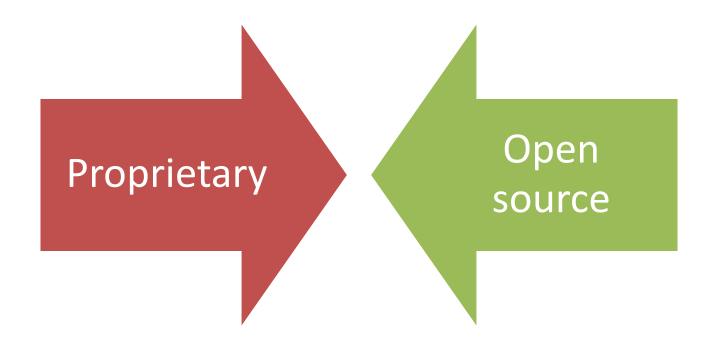
A server component that performs the core functionality (creating, managing and delivering courses, authenticating users, serving data and notifications, etc.)

A user interface that runs inside your browser as a web (like Gmail or Facebook), that is used by administrators, instructors and students

How LMS help institutions ??



How to choose LMS?



Selecting a Learning Management System: Advice from an Academic Perspective https://er.educause.edu/articles/2014/4/selecting-a-learning-management-system-advice-from-an-academic-perspective

Popular LMS



Modular Object Oriented Dynamic Learning Environment Online LMS enabling educators to create their own website filled with dynamic courses



Online learning platform that allows students to integrate their accounts with social media sites such as Twitter and Facebook.



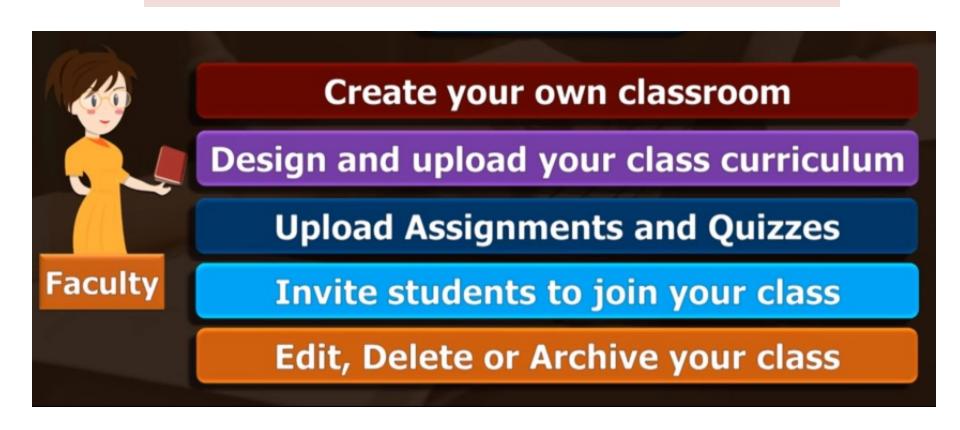
Blackboard learn



I AM AN EDUCATOR....

Developing Resource material PPT presentations
Videos
Literature

As a Faculty



As a Student

Join a Class, Access the Topic

View and Submit the Assignment

Take a Quiz

Post Videos

Post and Comment on Other Pages

Edit your Assignments after Submission

Open Access Online Resources

Organizations
ADA
IAOMR,IDA

Universities
MUHS, IGNOU

Social Media

Facebook You Tube

E-learning Tools: for content development

SMART

Creating vdo tutorials

Interactive

Audio



How to make content?

MS Power-point only

Power-point with narration

Videos/ Images

Podcasts (using Audacity)

Power-point + audio and video (screen recorder)

Interactive images (using Thing link)

Video tutorials

E-learning Tools: for content development









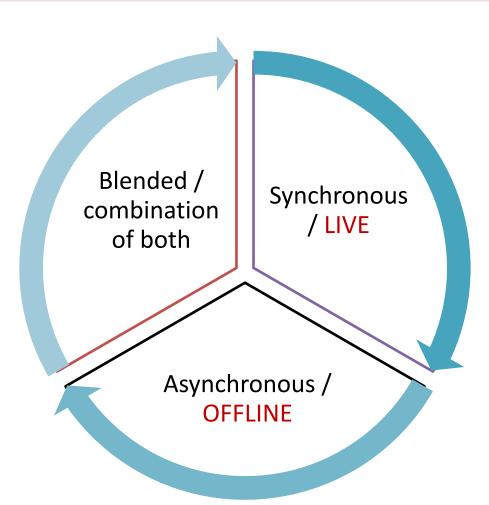









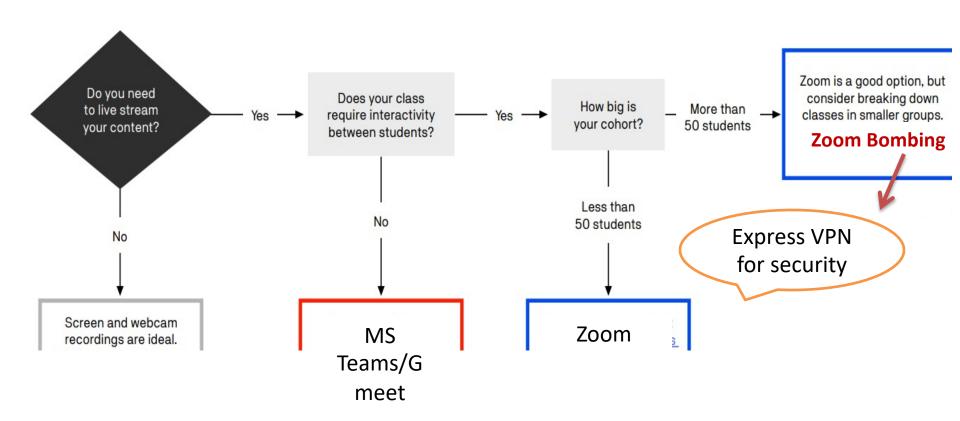
Content Delivery



Synchronous/ Live Methods



How to decide..??



Source: https://lx.uts.edu.au/resources/zoom-vs-teams/

Some comparisons....

•Zoom:

- -limit for those who are using its Free plan.
- -each call can only last up to 40 minutes.
- -meeting less than 40 minutes and for less than 100 people the free version

If you're using a pro account or anything more expensive than that, the limit moves up to a 24-hour duration.

Cisco Webex

Google Meet: You can use Google Meet to **talk** with **more than one person** at the same time. Meetings can include **up to 100 people.**

•Google Meet doesn't have any limits on the length of calls you can make

You can invite 150 persons with G Suite Business and up to 250 with the G Suite Enterprise license. <u>Until 30th september 2020, all G Suite customers can make use of the limit of 250 persons.</u>

Microsoft Teams: The maximum at the moment is 250 people in one Teams meeting. This goes regardless of application (web or desktop) or whether the attendees are guests or users.

Asynchronous Methods

send a reading material and initiate a discussion Case based discussions

Write reflections

Give resources and ask to complete a project

Assign a video to watch and ask to reflect

Quiz / debate/ WiKi

Google Classroom



Go to gmail account- sign in or type in browser - classroom.google.com

OR

GOOGLE CLASSROOM

If u don't have google account....it is blank – first time users



Steps.....

Step 1 : Create Classes

Step 2 : Add Students, Teacher

Step 3 : Stream - Create Announcements

Step 4 : Course Work

Step 5 : Grading Students

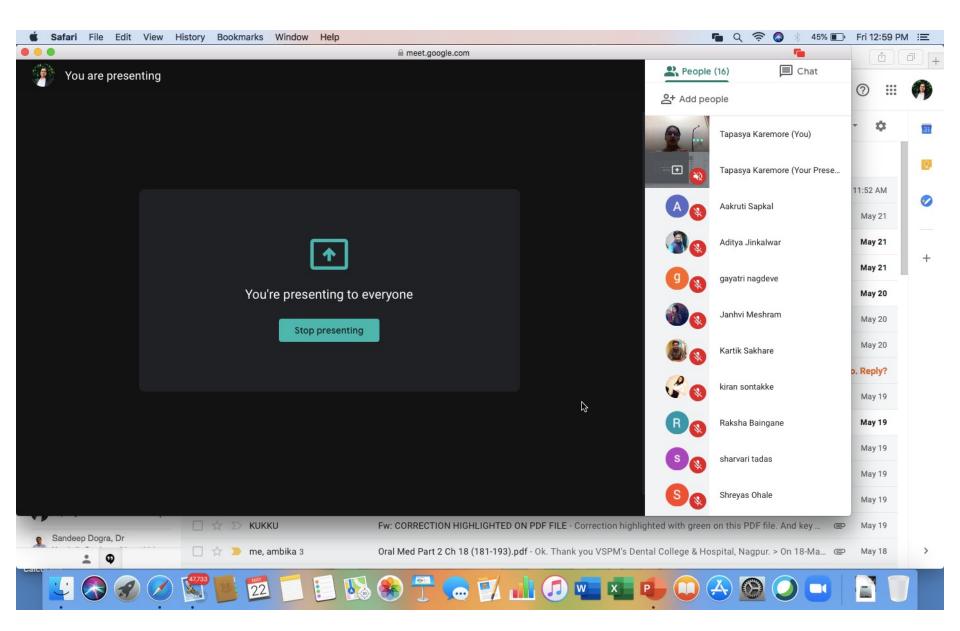
Step 6 : Students view

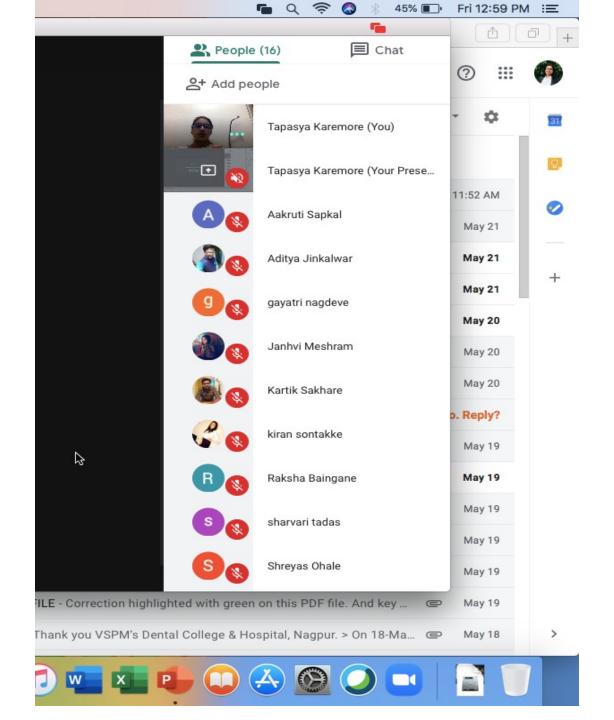
Step 7 : Mobile

Step 8 : How to take attendance using Mobile

Step 9 : Archiving

Step 10 : Integrate with Google Drive, Calendar





To summarize....

If learning materialis designed to be highly relevant and delivered in context then it is likely to be useful!!



CHARLES JENNINGS



Embrace the uncertainty.
Enjoy the beauty of becoming.
When nothing is certain,
anything is possible.

MANDY HALE

